Job name Screen nr	
Date	day month year
Model Size	Shiva Bottle 500ml
Bottle colour	Transparent / B11-12230-31
Cap Cap colour	XT Black
Print colour 1 Print colour 2 Print colour 3 Print colour 4	 PMS PMS PMS PMS

Sign for approval:

Name:	
Date:	
Signature:	

printarea 2

8

Only valid together with approved Order Confirmation (OC). Once approved, we take no responsibility for artwork or production errors. In order to avoid a production delay, please confirm within 24 hrs.

- By approving this visual, you accept the following deviations:1. When printing on coloured bottles, it is necessary to print a white
- 1. When printing on coloured bottles, it is necessary to print a white underlay first. In some cases an outline is visible.
- 2. Dark bottles are more sensitive to scratches and scuff marks.
- 3. When printing a multiple colour design, where the colours meet a 0,5 mm tolerance in closure must be accepted.
- 4. When printing full colour process CMYK, the end result is mat,
- pixelated and can deviate from the visual proof. Our raster size is 34 dpi.

To print a PMS colour onto a black or coloured bottle you need to print a white underlay. Without the white underlay a printed pms colour will become darker.

The underlay is slightly smaller than the printed design. Where the underlay is smaller, the printed colour will be darker and it seems like a line of a different colour is printed around the logo.
This is the reaction of the ink without the white underlay. Unfortunately, the dark outline cannot be avoided. Therefore, please inform your customer about this deviation!

l join





Job name Screen nr	
Date	day month year
Model Size Bottle colour	Shiva Bottle 500ml White / B11-12230-01
Cap Cap colour	XT Black
Print colour 1 Print colour 2 Print colour 3 Print colour 4	 PMS PMS PMS PMS

Print colour 4 \bigcirc PMS Print colour 5 O PMS Print colour 6 O PMS

To print a PMS colour onto a black or coloured bottle you need to print a white underlay. Without the white underlay a printed pms colour will become darker. The underlay is slightly smaller than the printed design. Where the underlay is smaller, the printed colour will be darker and it seems like a line of a different colour is printed around the logo.
 This is the reaction of the ink without the white underlay. Unfortunately, the dark outline cannot be avoided. Therefore, please inform your customer about this deviation!



Sign for approval:

Name:	
Date:	
Signature:	

Only valid together with approved Order Confirmation (OC). Once approved, we take no responsibility for artwork or production errors. In order to avoid a production delay, please confirm within 24 hrs.

- By approving this visual, you accept the following deviations:1. When printing on coloured bottles, it is necessary to print a white underlay first. In some cases an outline is visible.
- 2. Dark bottles are more sensitive to scratches and scuff marks.
- 3. When printing a multiple colour design, where the colours meet a 0,5 mm tolerance in closure must be accepted.
- 4. When printing full colour process CMYK, the end result is mat, pixelated and can deviate from the visual proof. Our raster size is 34 dpi.





Job name Screen nr	
Date	day month year
Model Size Bottle colour	Shiva Bottle 500ml Pearl / B11-12230-05
Cap Cap colour	XT Black
Print colour 1 Print colour 2	○ PMS○ PMS

Print colour 3 O PMS Print colour 4 O PMS Print colour 5 O PMS Print colour 6 O PMS

Sign for approval:

Name:	
Date:	
Signature:	

printarea 2

8

Only valid together with approved Order Confirmation (OC). Once approved, we take no responsibility for artwork or production errors. In order to avoid a production delay, please confirm within 24 hrs.


- By approving this visual, you accept the following deviations:1. When printing on coloured bottles, it is necessary to print a white
- underlay first. In some cases an outline is visible.
- 2. Dark bottles are more sensitive to scratches and scuff marks.
- 3. When printing a multiple colour design, where the colours meet a 0,5 mm tolerance in closure must be accepted.
- 4. When printing full colour process CMYK, the end result is mat,
- pixelated and can deviate from the visual proof. Our raster size is 34 dpi.

To print a PMS colour onto a black or coloured bottle you need to print a white underlay. Without the white underlay a printed pms colour will become darker. The underlay is slightly smaller than the printed design. Where the underlay is smaller, the printed colour will be darker and it seems like a line of a different colour is printed around the logo.
 This is the reaction of the ink without the white underlay. Unfortunately, the dark outline cannot be avoided. Therefore, please inform your customer about this deviation!

- ioi







Job name Screen nr	
Date	day month year
Model Size Bottle colour	Shiva Bottle 500ml Metallic Gray / B11-12230-51
Cap Cap colour	XT Black
Print colour 1 Print colour 2 Print colour 3 Print colour 4	 PMS PMS PMS PMS

Sign for approval:

Name:	
Date:	
Signature:	

printarea 2

8

Only valid together with approved Order Confirmation (OC). Once approved, we take no responsibility for artwork or production errors. In order to avoid a production delay, please confirm within 24 hrs.

- By approving this visual, you accept the following deviations:1. When printing on coloured bottles, it is necessary to print a white underlay first. In some cases an outline is visible.
- 2. Dark bottles are more sensitive to scratches and scuff marks.
- 3. When printing a multiple colour design, where the colours meet a 0,5 mm tolerance in closure must be accepted.
- 4. When printing full colour process CMYK, the end result is mat, pixelated and can deviate from the visual proof. Our raster size is 34 dpi.

To print a PMS colour onto a black or coloured bottle you need to print a white underlay. Without the white underlay a printed pms colour will become darker. The underlay is slightly smaller than the printed design. Where the underlay is smaller, the printed colour will be darker and it seems like a line of a different colour is printed around the logo. This is the reaction of the ink without the white underlay. Unfortunately, the dark outline cannot be avoided. **Therefore, please inform your customer about this deviation!**

- ioi







Job name Screen nr		
Date	day month year	
Model Size Bottle colour	Shiva Bottle 500ml Transparent Black / B11-12230-34	
Cap Cap colour	XT Black	
Print colour 1 Print colour 2 Print colour 3 Print colour (PMS PMS PMS PMS 	

Print colour 4 \bigcirc PMS Print colour 5 O PMS Print colour 6 O PMS

Sign for approval:

Name:	
Date:	
Signature	

printarea 2

8

Only valid together with approved Order Confirmation (OC). Once approved, we take no responsibility for artwork or production errors. In order to avoid a production delay, please confirm within 24 hrs.

- By approving this visual, you accept the following deviations:1. When printing on coloured bottles, it is necessary to print a white
- underlay first. In some cases an outline is visible.
- 2. Dark bottles are more sensitive to scratches and scuff marks.
- 3. When printing a multiple colour design, where the colours meet a 0,5 mm tolerance in closure must be accepted.
- 4. When printing full colour process CMYK, the end result is mat, pixelated and can deviate from the visual proof. Our raster size is 34 dpi.

Bottles are dishwasher safe up to 40° C !

To print a PMS colour onto a black or coloured bottle you need to print a white underlay. Without the white underlay a printed pms colour will become darker. The underlay is slightly smaller than the printed design. Where the underlay is smaller, the printed colour will be darker and it seems like a line of a different colour is printed around the logo.
 This is the reaction of the ink without the white underlay. Unfortunately, the dark outline cannot be avoided. Therefore, please inform your customer about this deviation!

- ioi

235,5 mm



- join

Job name Screen nr	
Date	day month year
Model	Shiva Bottle
Size	500ml
Bottle colour	Black / B11-12230-00
Cap	XT
Cap colour	Black
Print colour 1	O PMS
Print colour 2	O PMS
Print colour 3	O PMS
Print colour 3	

Print colour 4 \bigcirc PMS Print colour 5 O PMS

Print colour 6 O PMS

Sign for approval:

Name:	
Date:	
Signature:	

printarea 2

8

Only valid together with approved Order Confirmation (OC). Once approved, we take no responsibility for artwork or production errors. In order to avoid a production delay, please confirm within 24 hrs.

- By approving this visual, you accept the following deviations:1. When printing on coloured bottles, it is necessary to print a white underlay first. In some cases an outline is visible.
- 2. Dark bottles are more sensitive to scratches and scuff marks.
- 3. When printing a multiple colour design, where the colours meet a 0,5 mm tolerance in closure must be accepted.
- 4. When printing full colour process CMYK, the end result is mat, pixelated and can deviate from the visual proof. Our raster size is 34 dpi.

To print a PMS colour onto a black or coloured bottle you need to print a white underlay. Without the white underlay a printed pms colour will become darker. The underlay is slightly smaller than the printed design. Where the underlay is smaller, the printed colour will be darker and it seems like a line of a different colour is printed around the logo.
 This is the reaction of the ink without the white underlay. Unfortunately, the dark outline cannot be avoided. Therefore, please inform your customer about this deviation!

- ioi







Job name Screen nr	
Date	day month year
Model Size Bottle colour	Shiva Bottle 500ml Transp 2915 / B11-12230-33
Cap Cap colour	XT Black
Print colour 1 Print colour 2 Print colour 3 Print colour 4 Print colour 5	 PMS PMS PMS PMS PMS

Print colour 6 O PMS

Sign for approval: . .

Name:	 	
Date:	 	
Signature:	 	

printarea 2

8

Only valid together with approved Order Confirmation (OC). Once approved, we take no responsibility for artwork or production errors. In order to avoid a production delay, please confirm within 24 hrs.

- By approving this visual, you accept the following deviations:1. When printing on coloured bottles, it is necessary to print a white
- underlay first. In some cases an outline is visible.
- 2. Dark bottles are more sensitive to scratches and scuff marks.
- 3. When printing a multiple colour design, where the colours meet a 0,5 mm tolerance in closure must be accepted.
- 4. When printing full colour process CMYK, the end result is mat,
- pixelated and can deviate from the visual proof. Our raster size is 34 dpi.

To print a PMS colour onto a black or coloured bottle you need to print a white underlay. Without the white underlay a printed pms colour will become darker. The underlay is slightly smaller than the printed design. Where the underlay is smaller, the printed colour will be darker and it seems like a line of a different colour is printed around the logo. This is the reaction of the ink without the white underlay. Unfortunately, the dark outline cannot be avoided. **Therefore, please inform your customer about this deviation!**

- join







Job name Screen nr	•••
Date	day month year
Model Size Bottle colour	Shiva Bottle 500ml L. Blue 801 / B11-12230-13
Cap Cap colour	XT Black
Print colour 1 Print colour 2 Print colour 3 Print colour 4	 PMS PMS PMS PMS

Sign for approval:

Name:
Date:
Signature:

printarea 2

8

Only valid together with approved Order Confirmation (OC). Once approved, we take no responsibility for artwork or production errors. In order to avoid a production delay, please confirm within 24 hrs.

- By approving this visual, you accept the following deviations:1. When printing on coloured bottles, it is necessary to print a white
- underlay first. In some cases an outline is visible.
- 2. Dark bottles are more sensitive to scratches and scuff marks.
- 3. When printing a multiple colour design, where the colours meet a 0,5 mm tolerance in closure must be accepted.
- 4. When printing full colour process CMYK, the end result is mat,
- pixelated and can deviate from the visual proof. Our raster size is 34 dpi.

To print a PMS colour onto a black or coloured bottle you need to print a white underlay. Without the white underlay a printed pms colour will become darker. The underlay is slightly smaller than the printed design. Where the underlay is smaller, the printed colour will be darker and it seems like a line of a different colour is printed around the logo.
 This is the reaction of the ink without the white underlay. Unfortunately, the dark outline cannot be avoided. Therefore, please inform your customer about this deviation!

– join







Job name Screen nr	
Date	day month year
Model Size Bottle colour	Shiva Bottle 500ml M. Blue 300 / B11-12230-11
Cap Cap colour	XT Black
Print colour 1 Print colour 2 Print colour 3 Print colour 4	 PMS PMS PMS PMS PMS


Sign for approval:

Name:	
Date:	
Signature:	

Only valid together with approved Order Confirmation (OC). Once approved, we take no responsibility for artwork or production errors. In order to avoid a production delay, please confirm within 24 hrs.

- By approving this visual, you accept the following deviations:1. When printing on coloured bottles, it is necessary to print a white
- underlay first. In some cases an outline is visible.
- 2. Dark bottles are more sensitive to scratches and scuff marks.
- 3. When printing a multiple colour design, where the colours meet a 0,5 mm tolerance in closure must be accepted.
- 4. When printing full colour process CMYK, the end result is mat, pixelated and can deviate from the visual proof. Our raster size is 34 dpi.

To print a PMS colour onto a black or coloured bottle you need to print a white underlay. Without the white underlay a printed pms colour will become darker. The underlay is slightly smaller than the printed design. Where the underlay is smaller, the printed colour will be darker and it seems like a line of a different colour is printed around the logo.
 This is the reaction of the ink without the white underlay. Unfortunately, the dark outline cannot be avoided. Therefore, please inform your customer about this deviation!









Job name Screen nr	•••
Date	day month year
Model Size Bottle colour	Shiva Bottle 500ml D. Blue 287 / B11-12230-09
Cap Cap colour	XT Black
Print colour 1 Print colour 2 Print colour 3 Print colour 6	 PMS PMS PMS PMS

Print colour 4 \bigcirc PMS Print colour 5 O PMS

Print colour 6 O PMS

Sign for approval:

Name:	
Date:	
Signature:	

printarea 2

8

Only valid together with approved Order Confirmation (OC). Once approved, we take no responsibility for artwork or production errors. In order to avoid a production delay, please confirm within 24 hrs.

- By approving this visual, you accept the following deviations:1. When printing on coloured bottles, it is necessary to print a white underlay first. In some cases an outline is visible.
- 2. Dark bottles are more sensitive to scratches and scuff marks.
- 3. When printing a multiple colour design, where the colours meet a 0,5 mm tolerance in closure must be accepted.
- 4. When printing full colour process CMYK, the end result is mat,
- pixelated and can deviate from the visual proof. Our raster size is 34 dpi.

To print a PMS colour onto a black or coloured bottle you need to print a white underlay. Without the white underlay a printed pms colour will become darker. The underlay is slightly smaller than the printed design. Where the underlay is smaller, the printed colour will be darker and it seems like a line of a different colour is printed around the logo.
 This is the reaction of the ink without the white underlay. Unfortunately, the dark outline cannot be avoided. Therefore, please inform your customer about this deviation!

- ioi







Job name Screen nr Date	••• day month year
Model	Shiva Bottle
Size	500ml
Bottle colour	L. Green 375 / B11-12230-16
Cap	XT
Cap colour	Black
Print colour 1 Print colour 2 Print colour 3	 PMS PMS PMS

Print colour 6 O PMS

Sign for approval:

Name:	
Date:	
Signature	

printarea 2

8

Only valid together with approved Order Confirmation (OC). Once approved, we take no responsibility for artwork or production errors. In order to avoid a production delay, please confirm within 24 hrs.

- By approving this visual, you accept the following deviations:1. When printing on coloured bottles, it is necessary to print a white
- underlay first. In some cases an outline is visible.
- 2. Dark bottles are more sensitive to scratches and scuff marks.
- 3. When printing a multiple colour design, where the colours meet a 0,5 mm tolerance in closure must be accepted.
- 4. When printing full colour process CMYK, the end result is mat,
- pixelated and can deviate from the visual proof. Our raster size is 34 dpi.

To print a PMS colour onto a black or coloured bottle you need to print a white underlay. Without the white underlay a printed pms colour will become darker. The underlay is slightly smaller than the printed design. Where the underlay is smaller, the printed colour will be darker and it seems like a line of a different colour is printed around the logo.
 This is the reaction of the ink without the white underlay. Unfortunately, the dark outline cannot be avoided. Therefore, please inform your customer about this deviation!

l join







Job name Screen nr	
Date	day month year
Model Size Bottle colour	Shiva Bottle 500ml Fluo Yellow / B11-12230-30
Cap Cap colour	XT Black
Print colour 1 Print colour 2 Print colour 3 Print colour 4 Print colour 5	 PMS PMS PMS PMS PMS PMS

Print colour 6 O PMS

Sign for approval:

Name:
Date:
Signature:

printarea 2

8

Only valid together with approved Order Confirmation (OC). Once approved, we take no responsibility for artwork or production errors. In order to avoid a production delay, please confirm within 24 hrs.

- By approving this visual, you accept the following deviations:1. When printing on coloured bottles, it is necessary to print a white
- underlay first. In some cases an outline is visible.
- 2. Dark bottles are more sensitive to scratches and scuff marks.
- 3. When printing a multiple colour design, where the colours meet a 0,5 mm tolerance in closure must be accepted.
- 4. When printing full colour process CMYK, the end result is mat, pixelated and can deviate from the visual proof. Our raster size is 34 dpi.

To print a PMS colour onto a black or coloured bottle you need to print a white underlay. Without the white underlay a printed pms colour will become darker. The underlay is slightly smaller than the printed design. Where the underlay is smaller, the printed colour will be darker and it seems like a line of a different colour is printed around the logo. This is the reaction of the ink without the white underlay. Unfortunately, the dark outline cannot be avoided. **Therefore, please inform your customer about this deviation!**

- join







Job name Screen nr Date	••• day month year
Model	Shiva Bottle
Size	500ml
Bottle colour	Yellow 108 / B11-12230-28
Cap	XT
Cap colour	Black
Print colour 1 Print colour 2 Print colour 3	 PMS PMS PMS

- Print colour 4 O PMS Print colour 5 O PMS
- Print colour 6 O PMS

Sign for approval:

Name:
Date:
Signature

printarea 2

8

Only valid together with approved Order Confirmation (OC). Once approved, we take no responsibility for artwork or production errors. In order to avoid a production delay, please confirm within 24 hrs.

- By approving this visual, you accept the following deviations:1. When printing on coloured bottles, it is necessary to print a white
- underlay first. In some cases an outline is visible.
- 2. Dark bottles are more sensitive to scratches and scuff marks.
- 3. When printing a multiple colour design, where the colours meet a 0,5 mm tolerance in closure must be accepted.
- 4. When printing full colour process CMYK, the end result is mat,
- pixelated and can deviate from the visual proof. Our raster size is 34 dpi.

To print a PMS colour onto a black or coloured bottle you need to print a white underlay. Without the white underlay a printed pms colour will become darker. The underlay is slightly smaller than the printed design. Where the underlay is smaller, the printed colour will be darker and it seems like a line of a different colour is printed around the logo.
 This is the reaction of the ink without the white underlay. Unfortunately, the dark outline cannot be avoided. Therefore, please inform your customer about this deviation!

- ioi







Job name Screen nr	•••
Date	day month year
Model Size Bottle colour	Shiva Bottle 500ml Orange 151 / B11-12230-26
Cap Cap colour	XT Black
Print colour 1 Print colour 2 Print colour 3 Print colour 6	 ○ PMS ○ PMS ○ PMS ○ PMS

- Print colour 4 O PMS Print colour 5 O PMS
- Print colour 6 O PMS

Sign for approval:

Name:
Date:
Signature:

printarea 2

8

Only valid together with approved Order Confirmation (OC). Once approved, we take no responsibility for artwork or production errors. In order to avoid a production delay, please confirm within 24 hrs.

- By approving this visual, you accept the following deviations:1. When printing on coloured bottles, it is necessary to print a white
- underlay first. In some cases an outline is visible.
- 2. Dark bottles are more sensitive to scratches and scuff marks.
- 3. When printing a multiple colour design, where the colours meet a 0,5 mm tolerance in closure must be accepted.
- 4. When printing full colour process CMYK, the end result is mat, pixelated and can deviate from the visual proof. Our raster size is 34 dpi.

To print a PMS colour onto a black or coloured bottle you need to print a white underlay. Without the white underlay a printed pms colour will become darker. The underlay is slightly smaller than the printed design. Where the underlay is smaller, the printed colour will be darker and it seems like a line of a different colour is printed around the logo.
 This is the reaction of the ink without the white underlay. Unfortunately, the dark outline cannot be avoided. Therefore, please inform your customer about this deviation!

l join







Job name Screen nr	
Date	day month year
Model Size Bottle colour	Shiva Bottle 500ml Red 485 / B11-12230-25
Cap Cap colour	XT Black
Print colour 1 Print colour 2 Print colour 3	○ PMS○ PMS○ PMS

Print colour 6 O PMS

Sign for approval:

Name:
Date:
Signature:

Only valid together with approved Order Confirmation (OC). Once approved, we take no responsibility for artwork or production errors. In order to avoid a production delay, please confirm within 24 hrs.

- By approving this visual, you accept the following deviations:1. When printing on coloured bottles, it is necessary to print a white underlay first. In some cases an outline is visible.
- 2. Dark bottles are more sensitive to scratches and scuff marks.
- 3. When printing a multiple colour design, where the colours meet a 0,5 mm tolerance in closure must be accepted.
- 4. When printing full colour process CMYK, the end result is mat,
- pixelated and can deviate from the visual proof. Our raster size is 34 dpi.

To print a PMS colour onto a black or coloured bottle you need to print a white underlay. Without the white underlay a printed pms colour will become darker. The underlay is slightly smaller than the printed design. Where the underlay is smaller, the printed colour will be darker and it seems like a line of a different colour is printed around the logo.
 This is the reaction of the ink without the white underlay. Unfortunately, the dark outline cannot be avoided. Therefore, please inform your customer about this deviation!









Job name Screen nr	
Date	day month year
Model Size Bottle colour	Shiva Bottle 500ml Powder Pink 677 / B11-12230-53
Cap Cap colour	XT Black
Print colour 1 Print colour 2 Print colour 3 Print colour 4	 PMS PMS PMS PMS

To print a PMS colour onto a black or coloured bottle you need to print a white underlay. Without the white underlay a printed pms colour will become darker. The underlay is slightly smaller than the printed design. Where the underlay is smaller, the printed colour will be darker and it seems like a line of a different colour is printed around the logo.
 This is the reaction of the ink without the white underlay. Unfortunately, the dark outline cannot be avoided. Therefore, please inform your customer about this deviation!

– ioi printarea 2 235,5 mm

Sign for approval:

Print colour 5 O PMS Print colour 6 O PMS

Name:
Date:
Signature:


8

Only valid together with approved Order Confirmation (OC). Once approved, we take no responsibility for artwork or production errors. In order to avoid a production delay, please confirm within 24 hrs.

- By approving this visual, you accept the following deviations:1. When printing on coloured bottles, it is necessary to print a white underlay first. In some cases an outline is visible.
- 2. Dark bottles are more sensitive to scratches and scuff marks.
- 3. When printing a multiple colour design, where the colours meet a 0,5 mm tolerance in closure must be accepted.
- 4. When printing full colour process CMYK, the end result is mat, pixelated and can deviate from the visual proof. Our raster size is 34 dpi.







Job name Screen nr	
Date	day month year
Model Size Bottle colour	Shiva Bottle 500ml Purple 2685 / B11-12230-37
Cap Cap colour	XT Black
Print colour 1 Print colour 2 Print colour 3 Print colour 4	 ○ PMS ○ PMS ○ PMS ○ PMS

Print colour 4 \bigcirc PMS Print colour 5 O PMS Print colour 6 O PMS

Sign for approval:

Name:	
Date:	
Signature:	

printarea 2

8

Only valid together with approved Order Confirmation (OC). Once approved, we take no responsibility for artwork or production errors. In order to avoid a production delay, please confirm within 24 hrs.

- By approving this visual, you accept the following deviations:1. When printing on coloured bottles, it is necessary to print a white
- underlay first. In some cases an outline is visible.
- 2. Dark bottles are more sensitive to scratches and scuff marks.
- 3. When printing a multiple colour design, where the colours meet a 0,5 mm tolerance in closure must be accepted.
- 4. When printing full colour process CMYK, the end result is mat, pixelated and can deviate from the visual proof. Our raster size is 34 dpi.

To print a PMS colour onto a black or coloured bottle you need to print a white underlay. Without the white underlay a printed pms colour will become darker. The underlay is slightly smaller than the printed design. Where the underlay is smaller, the printed colour will be darker and it seems like a line of a different colour is printed around the logo.
 This is the reaction of the ink without the white underlay. Unfortunately, the dark outline cannot be avoided. Therefore, please inform your customer about this deviation!

- ioi





