Job name Screen nr	
Date	day month year
Model Size Bottle colour	Shiva Bottle 750ml Transparent / B11-12330-31
Cap Cap colour Pull lid colour	Shiva Original Transparent Transparent
<b>Printarea 2</b> Print colour 1 Print colour 2 Print colour 3 Print colour 4 Print colour 5 Print colour 6	<ul> <li>PMS</li> <li>PMS</li> <li>PMS</li> <li>PMS</li> <li>PMS</li> <li>PMS</li> <li>PMS</li> </ul>
<b>Print colour 1</b> Print colour 2 Print colour 3 Print colour 4 Print colour 5 Print colour 6	0
Sign for approv	
_	
•	approved Order Confirmation (OC).
Once approved, we take	no responsibility for artwork or production errors. uction delay, please confirm within 24 hrs.
By approving this visual	l, you accept the following deviations:



8

\_ \_ \_ \_ \_ \_

\_ \_ \_ \_ \_ \_

• By approving this visual, you accept the following deviations: 1. When printing on coloured bottles, it is necessary to print a white

- underlay first. In some cases an outline is visible.
- 2. Dark bottles are more sensitive to scratches and scuff marks.
- 3. When printing a multiple colour design, where the colours meet a 0,5 mm tolerance in closure must be accepted.
- 4. When printing full colour process CMYK, the end result is mat, pixelated and can deviate from the visual proof. Our raster size is 34 dpi.


To print a PMS colour onto a black or coloured bottle you need to print a white underlay. Without the white underlay a printed pms colour will become darker. The underlay is slightly smaller than the printed design. Where the underlay is smaller, the printed colour will be darker and it seems like a line of a different colour is printed around the logo. This is the reaction of the ink without the white underlay. Unfortunately, the dark

join \_

□.⊆



Job name Screen nr	
Date	day month year
Model Size Bottle colour	Shiva Bottle 750ml White / B11-12330-01
Cap Cap colour Pull lid colour	Shiva Original White White
<b>Printarea 2</b> Print colour 1 Print colour 2 Print colour 3 Print colour 4 Print colour 5 Print colour 6	<ul> <li>PMS</li> <li>PMS</li> <li>PMS</li> <li>PMS</li> <li>PMS</li> <li>PMS</li> <li>PMS</li> </ul>
<b>Printarea 1</b> Print colour 1 Print colour 2 Print colour 3 Print colour 4 Print colour 5 Print colour 6	<ul> <li>PMS</li> <li>PMS</li> <li>PMS</li> <li>PMS</li> <li>PMS</li> <li>PMS</li> <li>PMS</li> </ul>
Sign for approv	val:
Name:	
Only valid together with Once approved, we take	approved Order Confirmation (OC). no responsibility for artwork or production errors. uction delay, please confirm within 24 hrs.
1	



By approving this visual, you accept the following deviations:

- 1. When printing on coloured bottles, it is necessary to print a white underlay first. In some cases an outline is visible.
- 2. Dark bottles are more sensitive to scratches and scuff marks.
- 3. When printing a multiple colour design, where the colours meet a 0,5 mm tolerance in closure must be accepted.
- 4. When printing full colour process CMYK, the end result is mat, pixelated and can deviate from the visual proof. Our raster size is 34 dpi.





- ioi

Job name Screen nr	
Date	day month year
Model Size Bottle colour	Shiva Bottle 750ml Metallic Gray / B11-12330-51
Cap Cap colour Pull lid colour	Shiva Original Metallic Gray Metallic Gray
<b>Printarea 2</b> Print colour 1 Print colour 2 Print colour 3 Print colour 4 Print colour 5 Print colour 6	<ul> <li>PMS</li> <li>PMS</li> <li>PMS</li> <li>PMS</li> <li>PMS</li> <li>PMS</li> <li>PMS</li> </ul>
<b>Printarea 1</b> Print colour 1 Print colour 2 Print colour 3 Print colour 4 Print colour 5 Print colour 6	•
Sign for approv	val:
Name:	
Date:	
Only valid together with Once approved, we take	approved Order Confirmation (OC). no responsibility for artwork or production errors. uction delay, please confirm within 24 hrs.
By approving this visual 1. When printing on colo	, you accept the following deviations: oured bottles, it is necessary to print a white



8

- 1. When printing on coloured bottles, it is necessary to print a white underlay first. In some cases an outline is visible.
- 2. Dark bottles are more sensitive to scratches and scuff marks.
- 3. When printing a multiple colour design, where the colours meet a 0,5 mm tolerance in closure must be accepted.
- 4. When printing full colour process CMYK, the end result is mat, pixelated and can deviate from the visual proof. Our raster size is 34 dpi.

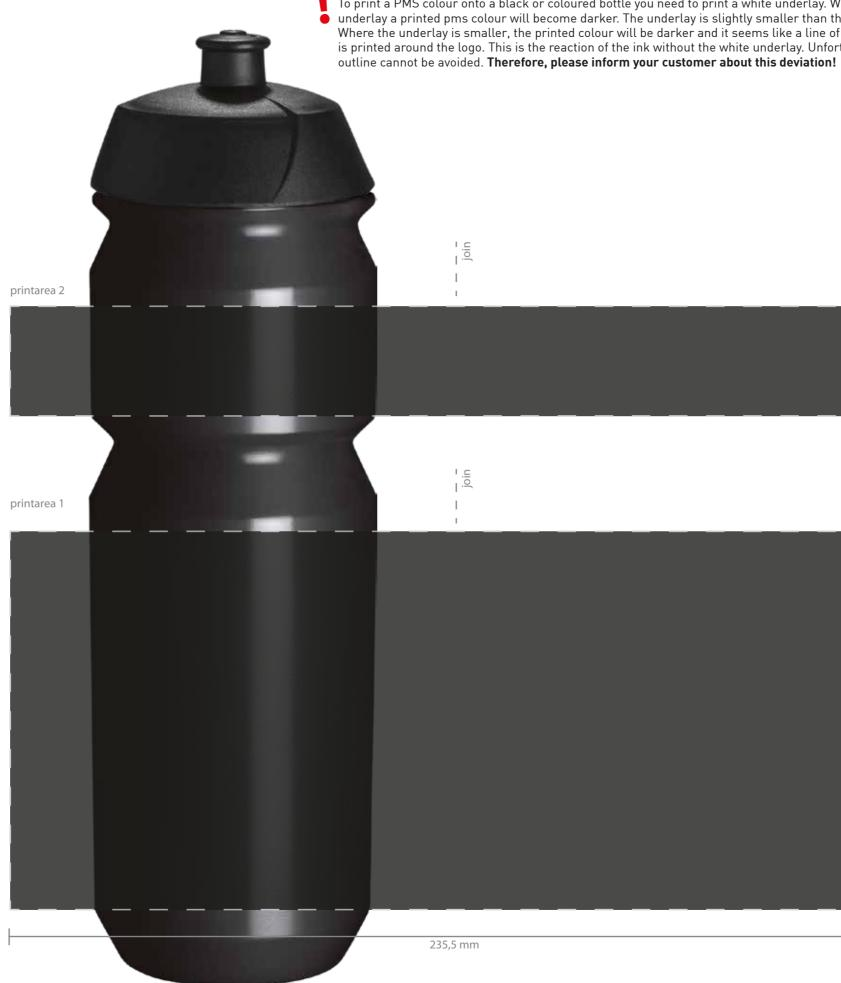
nioį

loin l



Job name Screen nr	
Date	day month year
Model Size Bottle colour	Shiva Bottle 750ml Transparent Black / B11-12330-34
Cap Cap colour Pull lid colour	Shiva Original Black Black
<b>Printarea 2</b> Print colour 1 Print colour 2 Print colour 3 Print colour 4 Print colour 5 Print colour 6	<ul> <li>PMS</li> <li>PMS</li> <li>PMS</li> <li>PMS</li> <li>PMS</li> <li>PMS</li> <li>PMS</li> </ul>
<b>Printarea 1</b> Print colour 1 Print colour 2 Print colour 3 Print colour 4 Print colour 5 Print colour 6	0
Sign for approv	val:
_	
Date:	
Only valid together with Once approved, we take	approved Order Confirmation (OC). no responsibility for artwork or production errors. uction delay, please confirm within 24 hrs.

8



By approving this visual, you accept the following deviations:

- 1. When printing on coloured bottles, it is necessary to print a white underlay first. In some cases an outline is visible.
- 2. Dark bottles are more sensitive to scratches and scuff marks.
- 3. When printing a multiple colour design, where the colours meet a 0,5 mm tolerance in closure must be accepted.
- 4. When printing full colour process CMYK, the end result is mat, pixelated and can deviate from the visual proof. Our raster size is 34 dpi.

To print a PMS colour onto a black or coloured bottle you need to print a white underlay. Without the white underlay a printed pms colour will become darker. The underlay is slightly smaller than the printed design. Where the underlay is smaller, the printed colour will be darker and it seems like a line of a different colour is printed around the logo. This is the reaction of the ink without the white underlay. Unfortunately, the dark

\_ ioi

l ioí



Job name Screen nr	
Date	day month year
Model Size Bottle colour	Shiva Bottle 750ml Black / B11-12330-00
Cap Cap colour Pull lid colour	Shiva Original Black Black
<b>Printarea 2</b> Print colour 1 Print colour 2 Print colour 3 Print colour 4 Print colour 5 Print colour 6	<ul> <li>PMS</li> <li>PMS</li> <li>PMS</li> <li>PMS</li> <li>PMS</li> <li>PMS</li> <li>PMS</li> </ul>
<b>Printarea 1</b> Print colour 1 Print colour 2 Print colour 3 Print colour 4 Print colour 5 Print colour 6	•
Sign for approv	val:
Name:	
Date:	
Only valid together with Once approved, we take	approved Order Confirmation (OC). no responsibility for artwork or production errors. uction delay, please confirm within 24 hrs.

8

\_ \_ \_ \_ \_ \_

\_ \_ \_ \_ \_ \_ \_




By approving this visual, you accept the following deviations:

- 1. When printing on coloured bottles, it is necessary to print a white underlay first. In some cases an outline is visible.
- 2. Dark bottles are more sensitive to scratches and scuff marks.
- 3. When printing a multiple colour design, where the colours meet a 0,5 mm tolerance in closure must be accepted.
- 4. When printing full colour process CMYK, the end result is mat, pixelated and can deviate from the visual proof. Our raster size is 34 dpi.



<b>Job name Screen nr</b> Date	
	day month year
Model Size Bottle colour	Shiva Bottle 750ml Transp 2915 / B11-12330-33
Cap Cap colour Pull lid colour	Shiva Original Transp 2915 Transparent
<b>Printarea 2</b> Print colour 1 Print colour 2 Print colour 3 Print colour 4 Print colour 5 Print colour 6	<ul> <li>PMS</li> <li>PMS</li> <li>PMS</li> <li>PMS</li> <li>PMS</li> <li>PMS</li> <li>PMS</li> </ul>
<b>Printarea 1</b> Print colour 1 Print colour 2 Print colour 3 Print colour 4 Print colour 5 Print colour 6	<ul> <li>PMS</li> <li>PMS</li> <li>PMS</li> <li>PMS</li> <li>PMS</li> <li>PMS</li> <li>PMS</li> </ul>
Sign for approv	val:
_	
Only valid together with Once approved, we take	approved Order Confirmation (OC). no responsibility for artwork or production errors. uction delay, please confirm within 24 hrs.



8

\_ \_ \_ \_ \_

\_ \_ \_ \_ \_ \_ \_ \_

\_ \_ \_ \_ \_ \_ \_ \_

By approving this visual, you accept the following deviations:1. When printing on coloured bottles, it is necessary to print a white

- underlay first. In some cases an outline is visible.
- 2. Dark bottles are more sensitive to scratches and scuff marks.
- 3. When printing a multiple colour design, where the colours meet a 0,5 mm tolerance in closure must be accepted.
- 4. When printing full colour process CMYK, the end result is mat, pixelated and can deviate from the visual proof. Our raster size is 34 dpi.

To print a PMS colour onto a black or coloured bottle you need to print a white underlay. Without the white underlay a printed pms colour will become darker. The underlay is slightly smaller than the printed design. Where the underlay is smaller, the printed colour will be darker and it seems like a line of a different colour is printed around the logo. This is the reaction of the ink without the white underlay. Unfortunately, the dark outline cannot be avoided. **Therefore, please inform your customer about this deviation!** 





\_ ioi

Job name Screen nr	
Date	day month year
Model Size Bottle colour	Shiva Bottle 750ml L. Blue 801 / B11-12330-13
Cap Cap colour Pull lid colour	Shiva Original L. Blue 801 L. Blue 801
<b>Printarea 2</b> Print colour 1 Print colour 2 Print colour 3 Print colour 4 Print colour 5 Print colour 6	<ul> <li>PMS</li> <li>PMS</li> <li>PMS</li> <li>PMS</li> <li>PMS</li> <li>PMS</li> <li>PMS</li> </ul>
<b>Printarea 1</b> Print colour 1 Print colour 2 Print colour 3 Print colour 4 Print colour 5 Print colour 6	0.1.10
Sign for approv	val:
Only valid together with Once approved, we take	approved Order Confirmation (OC). no responsibility for artwork or production errors. uction delay, please confirm within 24 hrs.

8

\_ \_ \_ \_ \_ \_ \_

\_ \_ \_ \_ \_ \_ \_ \_ \_



By approving this visual, you accept the following deviations:

- 1. When printing on coloured bottles, it is necessary to print a white underlay first. In some cases an outline is visible.
- 2. Dark bottles are more sensitive to scratches and scuff marks.
- 3. When printing a multiple colour design, where the colours meet a 0,5 mm tolerance in closure must be accepted.
- 4. When printing full colour process CMYK, the end result is mat, pixelated and can deviate from the visual proof. Our raster size is 34 dpi.

Job name Screen nr	
Date	day month year
Model Size Bottle colour	Shiva Bottle 750ml M. Blue 300 / B11-12330-11
Cap Cap colour Pull lid colour	Shiva Original M. Blue 300 M. Blue 300
<b>Printarea 2</b> Print colour 1 Print colour 2 Print colour 3 Print colour 4 Print colour 5 Print colour 6	<ul> <li>PMS</li> <li>PMS</li> <li>PMS</li> <li>PMS</li> <li>PMS</li> <li>PMS</li> <li>PMS</li> </ul>
<b>Printarea 1</b> Print colour 1 Print colour 2 Print colour 3 Print colour 4 Print colour 5 Print colour 6	<ul> <li>PMS</li> <li>PMS</li> <li>PMS</li> <li>PMS</li> <li>PMS</li> <li>PMS</li> <li>PMS</li> </ul>
Sign for approv	
Only valid together with Once approved, we take	approved Order Confirmation (OC). no responsibility for artwork or production errors. uction delay, please confirm within 24 hrs.
1	

8

\_ \_ \_ \_ \_ \_

\_ \_ \_ \_ \_ \_ \_ \_ \_



By approving this visual, you accept the following deviations:

- 1. When printing on coloured bottles, it is necessary to print a white underlay first. In some cases an outline is visible.
- 2. Dark bottles are more sensitive to scratches and scuff marks.
- 3. When printing a multiple colour design, where the colours meet a 0,5 mm tolerance in closure must be accepted.
- 4. When printing full colour process CMYK, the end result is mat, pixelated and can deviate from the visual proof. Our raster size is 34 dpi.



Job name Screen nr	
Date	day month year
Model Size Bottle colour	Shiva Bottle 750ml D. Blue 287 / B11-12330-09
Cap Cap colour Pull lid colour	Shiva Original D. Blue 287 D. Blue 287
<b>Printarea 2</b> Print colour 1 Print colour 2 Print colour 3 Print colour 4 Print colour 5 Print colour 6	<ul> <li>PMS</li> <li>PMS</li> <li>PMS</li> <li>PMS</li> <li>PMS</li> <li>PMS</li> <li>PMS</li> </ul>
<b>Printarea 1</b> Print colour 1 Print colour 2 Print colour 3 Print colour 4 Print colour 5 Print colour 6	<ul> <li>PMS</li> <li>PMS</li> <li>PMS</li> <li>PMS</li> <li>PMS</li> <li>PMS</li> <li>PMS</li> </ul>
Sign for approv	
_	
Only valid together with Once approved, we take	approved Order Confirmation (OC). no responsibility for artwork or production errors. uction delay, please confirm within 24 hrs.



8

\_ \_ \_ \_ \_ \_

\_ \_ \_ \_ \_ \_ \_ \_ \_

By approving this visual, you accept the following deviations:

- 1. When printing on coloured bottles, it is necessary to print a white underlay first. In some cases an outline is visible.
- 2. Dark bottles are more sensitive to scratches and scuff marks.
- 3. When printing a multiple colour design, where the colours meet a 0,5 mm tolerance in closure must be accepted.
- 4. When printing full colour process CMYK, the end result is mat, pixelated and can deviate from the visual proof. Our raster size is 34 dpi.

To print a PMS colour onto a black or coloured bottle you need to print a white underlay. Without the white underlay a printed pms colour will become darker. The underlay is slightly smaller than the printed design. Where the underlay is smaller, the printed colour will be darker and it seems like a line of a different colour is printed around the logo. This is the reaction of the ink without the white underlay. Unfortunately, the dark

\_ ioi

join -



Job name Screen nr	
Date	day month year
Model Size Bottle colour	Shiva Bottle 750ml L. Green 375 / B11-12330-16
Cap Cap colour Pull lid colour	Shiva Original L. Green 375 L. Green 375
<b>Printarea 2</b> Print colour 1 Print colour 2 Print colour 3 Print colour 4 Print colour 5 Print colour 6	<ul> <li>PMS</li> <li>PMS</li> <li>PMS</li> <li>PMS</li> <li>PMS</li> <li>PMS</li> <li>PMS</li> </ul>
<b>Printarea 1</b> Print colour 1 Print colour 2 Print colour 3 Print colour 4 Print colour 5 Print colour 6	<ul> <li>PMS</li> <li>PMS</li> <li>PMS</li> <li>PMS</li> <li>PMS</li> <li>PMS</li> <li>PMS</li> </ul>
Sign for approval:	
Name:	
Signature:	approved Order Confirmation (OC).
Once approved, we take	no responsibility for artwork or production errors. uction delay, please confirm within 24 hrs.
• By approving this visua	l, you accept the following deviations:



8

- By approving this visual, you accept the following deviations:
   When printing on coloured bottles, it is necessary to print a white underlay first. In some cases an outline is visible.
- 2. Dark bottles are more sensitive to scratches and scuff marks.
- 3. When printing a multiple colour design, where the colours meet a 0,5 mm tolerance in closure must be accepted.
- 4. When printing full colour process CMYK, the end result is mat, pixelated and can deviate from the visual proof. Our raster size is 34 dpi.


To print a PMS colour onto a black or coloured bottle you need to print a white underlay. Without the white underlay a printed pms colour will become darker. The underlay is slightly smaller than the printed design. Where the underlay is smaller, the printed colour will be darker and it seems like a line of a different colour is printed around the logo. This is the reaction of the ink without the white underlay. Unfortunately, the dark

\_ ioi

□.⊆



Job name Screen nr	
Date	day month year
Model Size Bottle colour	Shiva Bottle 750ml Yellow 108 / B11-12330-28
Cap Cap colour Pull lid colour	Shiva Original Yellow 108 Yellow 108
<b>Printarea 2</b> Print colour 1 Print colour 2 Print colour 3 Print colour 4 Print colour 5 Print colour 6	<ul> <li>PMS</li> <li>PMS</li> <li>PMS</li> <li>PMS</li> <li>PMS</li> <li>PMS</li> <li>PMS</li> </ul>
<b>Printarea 1</b> Print colour 1 Print colour 2 Print colour 3 Print colour 4 Print colour 5 Print colour 6	<ul> <li>PMS</li> <li>PMS</li> <li>PMS</li> <li>PMS</li> <li>PMS</li> <li>PMS</li> <li>PMS</li> </ul>
Sign for approv	val:
Only valid together with Once approved, we take	approved Order Confirmation (OC). no responsibility for artwork or production errors. uction delay, please confirm within 24 hrs.



8

\_ \_ \_ \_ .

\_ \_ \_ \_ \_ \_ \_ \_ \_

- underlay first. In some cases an outline is visible.
- 2. Dark bottles are more sensitive to scratches and scuff marks.
- 3. When printing a multiple colour design, where the colours meet a 0,5 mm tolerance in closure must be accepted.
- 4. When printing full colour process CMYK, the end result is mat, pixelated and can deviate from the visual proof. Our raster size is 34 dpi.

To print a PMS colour onto a black or coloured bottle you need to print a white underlay. Without the white underlay a printed pms colour will become darker. The underlay is slightly smaller than the printed design. Where the underlay is smaller, the printed colour will be darker and it seems like a line of a different colour is printed around the logo. This is the reaction of the ink without the white underlay. Unfortunately, the dark outline cannot be avoided. **Therefore, please inform your customer about this deviation!** 

ioi

nioį



Job name Screen nr	
Date	day month year
Model Size Bottle colour	Shiva Bottle 750ml Orange 151 / B11-12330-26
Cap Cap colour Pull lid colour	Shiva Original Orange 151 Orange 151
<b>Printarea 2</b> Print colour 1 Print colour 2 Print colour 3 Print colour 4 Print colour 5 Print colour 6	<ul> <li>PMS</li> <li>PMS</li> <li>PMS</li> <li>PMS</li> <li>PMS</li> <li>PMS</li> <li>PMS</li> </ul>
<b>Printarea 1</b> Print colour 1 Print colour 2 Print colour 3 Print colour 4 Print colour 5 Print colour 6	0
Sign for approv	val:
Name:	
Signature: Only valid together with approved Order Confirmation (OC). Once approved, we take no responsibility for artwork or production errors. In order to avoid a production delay, please confirm within 24 hrs.	
Pu approving this visua	lyou accort the following deviations:



8

By approving this visual, you accept the following deviations:

- 1. When printing on coloured bottles, it is necessary to print a white underlay first. In some cases an outline is visible.
- 2. Dark bottles are more sensitive to scratches and scuff marks.
- 3. When printing a multiple colour design, where the colours meet a 0,5 mm tolerance in closure must be accepted.
- 4. When printing full colour process CMYK, the end result is mat, pixelated and can deviate from the visual proof. Our raster size is 34 dpi.

To print a PMS colour onto a black or coloured bottle you need to print a white underlay. Without the white underlay a printed pms colour will become darker. The underlay is slightly smaller than the printed design. Where the underlay is smaller, the printed colour will be darker and it seems like a line of a different colour is printed around the logo. This is the reaction of the ink without the white underlay. Unfortunately, the dark

l oin

l ioi



Job name Screen nr	
Date	day month year
Model Size Bottle colour	Shiva Bottle 750ml Red 485 / B11-12330-25
Cap Cap colour Pull lid colour	Shiva Original Red 485 Red 485
<b>Printarea 2</b> Print colour 1 Print colour 2 Print colour 3 Print colour 4 Print colour 5 Print colour 6	<ul> <li>PMS</li> <li>PMS</li> <li>PMS</li> <li>PMS</li> <li>PMS</li> <li>PMS</li> <li>PMS</li> </ul>
<b>Printarea 1</b> Print colour 1 Print colour 2 Print colour 3 Print colour 4 Print colour 5 Print colour 6	0
Sign for approval:	
_	
Signature: Only valid together with approved Order Confirmation (OC). Once approved, we take no responsibility for artwork or production errors. In order to avoid a production delay, please confirm within 24 hrs.	

8

\_ \_ \_ \_ \_ \_

\_ \_ \_ \_ \_ \_ \_ \_ \_



By approving this visual, you accept the following deviations:

- 1. When printing on coloured bottles, it is necessary to print a white underlay first. In some cases an outline is visible.
- 2. Dark bottles are more sensitive to scratches and scuff marks.
- 3. When printing a multiple colour design, where the colours meet a 0,5 mm tolerance in closure must be accepted.
- 4. When printing full colour process CMYK, the end result is mat, pixelated and can deviate from the visual proof. Our raster size is 34 dpi.