Job name Screen nr	•••
Date	day month year
Model Size	Shiva Bottle 500ml
Bottle colour	Transparent / B11-12230-31
Cap Cap colour Pull lid colour	Shiva Original Transparent Transparent
	O 5146
Print colour 1	○ PMS
Print colour 2	O PMS
Print colour 3	O PMS
Print colour 4	○ PMS
Print colour 5	○ PMS

Sig	n	for	an	nro	va	ŀ
Jig		101	ap	pı v	V CI	٠.

Print colour 6 O PMS

Name:	 	 	 	 	 	 _
Date:	 	 	 	 	 	 _
Signature:	 	 	 	 	 	 _

Only valid together with approved Order Confirmation (OC). Once approved, we take no responsibility for artwork or production errors. In order to avoid a production delay, please confirm within 24 hrs.

- By approving this visual, you accept the following deviations:

 1. When printing on coloured bottles, it is necessary to print a white underlay first. In some cases an outline is visible.
- 2. Dark bottles are more sensitive to scratches and scuff marks.
- 3. When printing a multiple colour design, where the colours meet a 0,5 mm tolerance in closure must be accepted.
- 4. When printing full colour process CMYK, the end result is mat, pixelated and can deviate from the visual proof. Our raster size is 34 dpi.

Bottles are dishwasher safe up to 40° C!



Job name Screen nr Date	day month year
Model	Shiva Bottle
Size	500ml
Bottle colour	White / B11-12230-01
Cap	Shiva Original
Cap colour	White
Pull lid colour	White
Print colour 1 Print colour 2 Print colour 3	○ PMS○ PMS○ PMS

Sig	n	for	an	nro	va	ŀ
Jig		101	ap	pı v	V CI	٠.

Print colour 4 O PMS Print colour 5 O PMS Print colour 6 O PMS

Name: _		 	 	 _	 	_	_	_	_	_	_	_	_	_
Date: _		 	 	 _	 	_	_	_	_	_	_	_	_	_
Signatuı	re:	 	 	 _	 					_	_	_	_	_

Only valid together with approved Order Confirmation (OC). Once approved, we take no responsibility for artwork or production errors. In order to avoid a production delay, please confirm within 24 hrs.

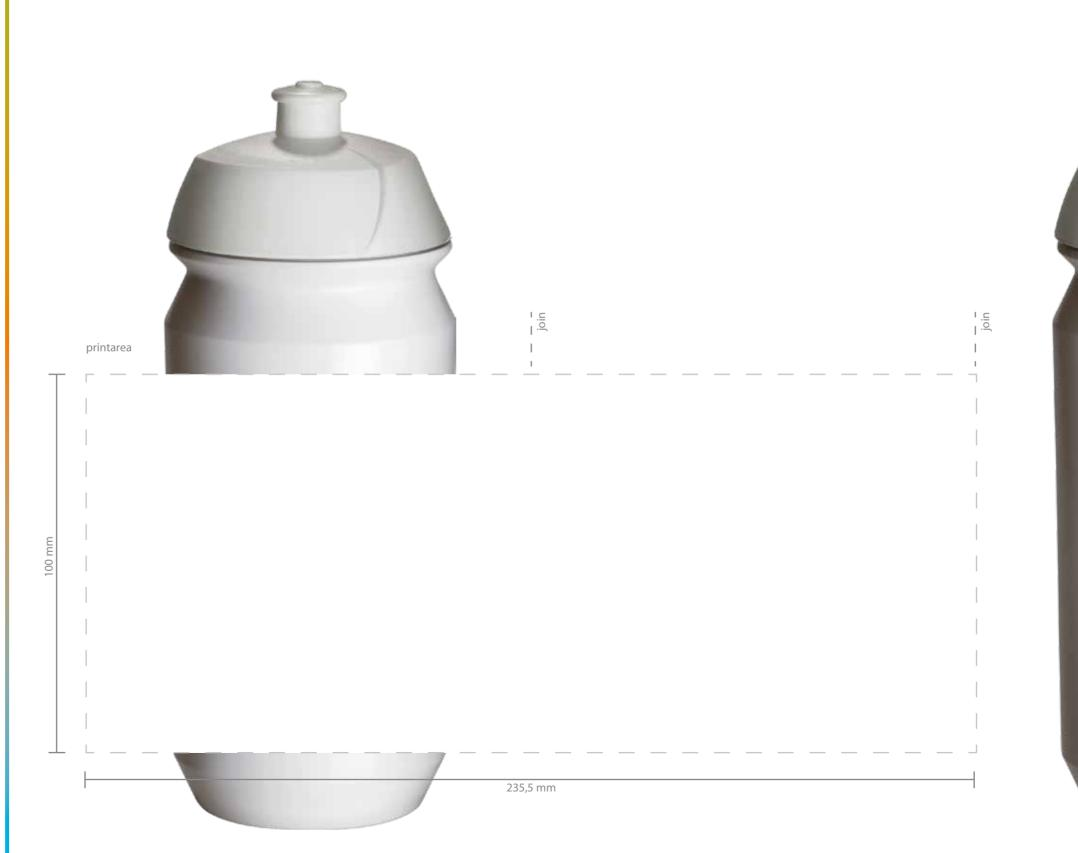
- By approving this visual, you accept the following deviations:

 1. When printing on coloured bottles, it is necessary to print a white underlay first. In some cases an outline is visible.
- 2. Dark bottles are more sensitive to scratches and scuff marks.
- 3. When printing a multiple colour design, where the colours meet a 0,5 mm tolerance in closure must be accepted.
- 4. When printing full colour process CMYK, the end result is mat, pixelated and can deviate from the visual proof. Our raster size is 34 dpi.

Bottles are dishwasher safe up to 40° C!

To print a PMS colour onto a black or coloured bottle you need to print a white underlay. Without the white underlay a printed pms colour will become darker.

The underlay is slightly smaller than the printed design. Where the underlay is smaller, the printed colour will be darker and it seems like a line of a different colour is printed around the logo. This is the reaction of the ink without the white underlay. Unfortunately, the dark outline cannot be avoided. Therefore, please inform your customer about this deviation!



Job name Screen nr Date	day month year
Model	Shiva Bottle
Size	500ml
Bottle colour	Pearl / B11-12230-05
Cap	Shiva Original
Cap colour	Pearl
Pull lid colour	Pearl
Print colour 1 Print colour 2	○ PMS○ PMS

Sign	for	app	rova	l:
– . j .				

Print colour 3 O PMS Print colour 4 O PMS Print colour 5 O PMS Print colour 6 O PMS

Name:	 	 	 	 	 	_
Date:	 	 	 	 	 	_
Signature:	 	 	 	 	 	_

Only valid together with approved Order Confirmation (OC). Once approved, we take no responsibility for artwork or production errors. In order to avoid a production delay, please confirm within 24 hrs.


- By approving this visual, you accept the following deviations:

 1. When printing on coloured bottles, it is necessary to print a white underlay first. In some cases an outline is visible.
- 2. Dark bottles are more sensitive to scratches and scuff marks.
- 3. When printing a multiple colour design, where the colours meet a 0,5 mm tolerance in closure must be accepted.
- 4. When printing full colour process CMYK, the end result is mat, pixelated and can deviate from the visual proof. Our raster size is 34 dpi.

Bottles are dishwasher safe up to 40° C!

To print a PMS colour onto a black or coloured bottle you need to print a white underlay. Without the white underlay a printed pms colour will become darker.

The underlay is slightly smaller than the printed design. Where the underlay is smaller, the printed colour will be darker and it seems like a line of a different colour is printed around the logo. This is the reaction of the ink without the white underlay. Unfortunately, the dark outline cannot be avoided. Therefore, please inform your customer about this deviation!



Job name	
Screen nr	
Date	d

Model Shiva Bottle

Size 500ml

Bottle colour Metallic Gray / B11-12230-51

Shiva Original Cap Metallic Gray Cap colour Pull lid colour Metallic Gray

Print colour 1	○ PMS
Print colour 2	O PMS
Print colour 3	O PMS
Print colour 4	O PMS
Print colour 5	○ PMS
Print colour 6	O PMS

Sign for approval:

Name:	
Date:	
Signature:	-

Only valid together with approved Order Confirmation (OC). Once approved, we take no responsibility for artwork or production errors. In order to avoid a production delay, please confirm within 24 hrs.

- By approving this visual, you accept the following deviations:

 1. When printing on coloured bottles, it is necessary to print a white underlay first. In some cases an outline is visible.
- 2. Dark bottles are more sensitive to scratches and scuff marks.
- 3. When printing a multiple colour design, where the colours meet a 0,5 mm tolerance in closure must be accepted.
- 4. When printing full colour process CMYK, the end result is mat, pixelated and can deviate from the visual proof. Our raster size is 34 dpi.

Bottles are dishwasher safe up to 40° C!

To print a PMS colour onto a black or coloured bottle you need to print a white underlay. Without the white underlay a printed pms colour will become darker.

The underlay is slightly smaller than the printed design. Where the underlay is smaller, the printed colour will be darker and it seems like a line of a different colour is printed around the logo. This is the reaction of the ink without the white underlay. Unfortunately, the dark outline cannot be avoided. Therefore, please inform your customer about this deviation!





Job name Screen nr Date	day month year
Model Size Bottle colour	Shiva Bottle 500ml Transparent Black / B11-12230-34
Cap Cap colour Pull lid colour	Shiva Original Black Black
Print colour 1	○ PMS

Sign	for	ap	pro	val

Name:	 	 	 	 	_	 _
Date:	 	 	 	 	_	 _
Signature:	 	 	 	 		

Only valid together with approved Order Confirmation (OC).
Once approved, we take no responsibility for artwork or production errors.
In order to avoid a production delay, please confirm within 24 hrs.

By approving this visual, you accept the following deviations:

- 1. When printing on coloured bottles, it is necessary to print a white underlay first. In some cases an outline is visible.
- 2. Dark bottles are more sensitive to scratches and scuff marks.
- 3. When printing a multiple colour design, where the colours meet a 0,5 mm tolerance in closure must be accepted.
- 4. When printing full colour process CMYK, the end result is mat, pixelated and can deviate from the visual proof. Our raster size is 34 dpi.

Bottles are dishwasher safe up to 40° C!

To print a PMS colour onto a black or coloured bottle you need to print a white underlay. Without the white underlay a printed pms colour will become darker.

The underlay is slightly smaller than the printed design. Where the underlay is smaller, the printed colour will be darker and it seems like a line of a different colour is printed around the logo. This is the reaction of the ink without the white underlay. Unfortunately, the dark outline cannot be avoided. Therefore, please inform your customer about this deviation!



Job name	
Screen nr	

Date day month year

Model Shiva Bottle

Size 500ml

Bottle colour Black / B11-12230-00

Shiva Original Cap

Cap colour Black Pull lid colour Black

Print colour 1	○ PMS
Print colour 2	O PMS
Print colour 3	O PMS
Print colour 4	O PMS
Print colour 5	O PMS
Print colour 6	O PMS

Sign	for	ap	pro	val
21911	101	чР	Pi V	Tut.

Name:	
Date:	
Signature:	-

Only valid together with approved Order Confirmation (OC). Once approved, we take no responsibility for artwork or production errors. In order to avoid a production delay, please confirm within 24 hrs.


- By approving this visual, you accept the following deviations:

 1. When printing on coloured bottles, it is necessary to print a white underlay first. In some cases an outline is visible.
- 2. Dark bottles are more sensitive to scratches and scuff marks.
- 3. When printing a multiple colour design, where the colours meet a 0,5 mm tolerance in closure must be accepted.
- 4. When printing full colour process CMYK, the end result is mat, pixelated and can deviate from the visual proof. Our raster size is 34 dpi.

Bottles are dishwasher safe up to 40° C!

To print a PMS colour onto a black or coloured bottle you need to print a white underlay. Without the white underlay a printed pms colour will become darker.

The underlay is slightly smaller than the printed design. Where the underlay is smaller, the printed colour will be darker and it seems like a line of a different colour is printed around the logo. This is the reaction of the ink without the white underlay. Unfortunately, the dark outline cannot be avoided. Therefore, please inform your customer about this deviation!





Job name Screen nr	
Date	day month year
Model Size Bottle colour	Shiva Bottle 500ml Transp 2915 / B11-12230-33
Cap Cap colour Pull lid colour	Shiva Original Transp 2915 Transparent
Print colour 1 Print colour 2 Print colour 3	○ PMS○ PMS○ PMS

Sign	for	apı	prov	al:
– . j	. • .	~ P I		

Print colour 4 O PMS Print colour 5 O PMS Print colour 6 O PMS

Name:	 	 	 	 	_	 _
Date:	 	 	 	 	_	 _
Signature:	 	 	 	 		

Only valid together with approved Order Confirmation (OC). Once approved, we take no responsibility for artwork or production errors. In order to avoid a production delay, please confirm within 24 hrs.

- By approving this visual, you accept the following deviations:

 1. When printing on coloured bottles, it is necessary to print a white underlay first. In some cases an outline is visible.
- 2. Dark bottles are more sensitive to scratches and scuff marks.
- 3. When printing a multiple colour design, where the colours meet a 0,5 mm tolerance in closure must be accepted.
- 4. When printing full colour process CMYK, the end result is mat, pixelated and can deviate from the visual proof. Our raster size is 34 dpi.

Bottles are dishwasher safe up to 40° C!

To print a PMS colour onto a black or coloured bottle you need to print a white underlay. Without the white underlay a printed pms colour will become darker.

The underlay is slightly smaller than the printed design. Where the underlay is smaller, the printed colour will be darker and it seems like a line of a different colour is printed around the logo. This is the reaction of the ink without the white underlay. Unfortunately, the dark outline cannot be avoided. Therefore, please inform your customer about this deviation!



Job name	
Screen nr	
Date	d

Model Shiva Bottle

Size 500ml

Bottle colour L. Blue 801 / B11-12230-13

Shiva Original Cap Cap colour L. Blue 801 Pull lid colour L. Blue 801

Print colour 1	O PMS
Print colour 2	O PMS
Print colour 3	O PMS
Print colour 4	O PMS
Print colour 5	O PMS
Print colour 6	O PMS

Sig	n	for	an	nro	va	ŀ
Jig		101	ap	pı v	V CI	٠.


Name:	 	 	 _	 	_	_	_	_	_	_	_	_	_
Date:	 	 	 _	 	_	_	_	_	_	_	_	_	_
Signature:	 	 	 _	 				_	_	_	_	_	_

Only valid together with approved Order Confirmation (OC). Once approved, we take no responsibility for artwork or production errors. In order to avoid a production delay, please confirm within 24 hrs.

- By approving this visual, you accept the following deviations:

 1. When printing on coloured bottles, it is necessary to print a white underlay first. In some cases an outline is visible.
- 2. Dark bottles are more sensitive to scratches and scuff marks.
- 3. When printing a multiple colour design, where the colours meet a 0,5 mm tolerance in closure must be accepted.
- 4. When printing full colour process CMYK, the end result is mat, pixelated and can deviate from the visual proof. Our raster size is 34 dpi.

Bottles are dishwasher safe up to 40° C!



Job name	
Screen nr	
Date	d

Model Shiva Bottle

Size 500ml

Bottle colour M. Blue 300 / B11-12230-11

Shiva Original Cap Cap colour M. Blue 300 Pull lid colour M. Blue 300

Print colour 1	○ PMS
Print colour 2	O PMS
Print colour 3	O PMS
Print colour 4	O PMS
Print colour 5	O PMS
Print colour 6	○ PMS

Sign	for	ap	prova	al:


Name:	 	 	 	 	 	_
Date:	 	 	 	 	 	_
Signature:	 	 	 	 	 	

Only valid together with approved Order Confirmation (OC). Once approved, we take no responsibility for artwork or production errors. In order to avoid a production delay, please confirm within 24 hrs.

- By approving this visual, you accept the following deviations:

 1. When printing on coloured bottles, it is necessary to print a white underlay first. In some cases an outline is visible.
- 2. Dark bottles are more sensitive to scratches and scuff marks.
- 3. When printing a multiple colour design, where the colours meet a 0,5 mm tolerance in closure must be accepted.
- 4. When printing full colour process CMYK, the end result is mat, pixelated and can deviate from the visual proof. Our raster size is 34 dpi.

Bottles are dishwasher safe up to 40° C!



Job name	
Screen nr	

Date day month year

Model Shiva Bottle

Size 500ml

Bottle colour D. Blue 287 / B11-12230-09

Shiva Original Cap Cap colour D. Blue 287 Pull lid colour D. Blue 287

Print colour 1	○ PMS
Print colour 2	○ PMS
Print colour 3	O PMS
Print colour 4	○ PMS
Print colour 5	O PMS
Print colour 6	O PMS

Sign for approval:

Name:	 	 	 	 	 	 _	_	_
Date:	 	 	 	 	 _	 _	_	_
Signature:	 	 	 	 	 	 	_	_

Only valid together with approved Order Confirmation (OC). Once approved, we take no responsibility for artwork or production errors. In order to avoid a production delay, please confirm within 24 hrs.

- By approving this visual, you accept the following deviations:

 1. When printing on coloured bottles, it is necessary to print a white underlay first. In some cases an outline is visible.
- 2. Dark bottles are more sensitive to scratches and scuff marks.
- 3. When printing a multiple colour design, where the colours meet a 0,5 mm tolerance in closure must be accepted.
- 4. When printing full colour process CMYK, the end result is mat, pixelated and can deviate from the visual proof. Our raster size is 34 dpi.

Bottles are dishwasher safe up to 40° C!

To print a PMS colour onto a black or coloured bottle you need to print a white underlay. Without the white underlay a printed pms colour will become darker.

The underlay is slightly smaller than the printed design. Where the underlay is smaller, the printed colour will be darker and it seems like a line of a different colour is printed around the logo. This is the reaction of the ink without the white underlay. Unfortunately, the dark outline cannot be avoided. Therefore, please inform your customer about this deviation!





Job name Screen nr	
Date	day month year
Model Size Bottle colour	Shiva Bottle 500ml L. Green 375 / B11-12230-16
Cap Cap colour Pull lid colour	Shiva Original L. Green 375 L. Green 375
Print colour 1 Print colour 2	○ PMS○ PMS

Sign	for	ap	pro	val
21911	101	чР	Pi V	Tut.

Print colour 3 O PMS Print colour 4 O PMS Print colour 5 O PMS Print colour 6 O PMS

Name:		 	 	 	_	 _	_	 	_	_	_	_
Date:		 	 	 	_	 _	_	 	-	_	_	_
Signature	:	 	 	 	_	 		 			_	_

Only valid together with approved Order Confirmation (OC). Once approved, we take no responsibility for artwork or production errors. In order to avoid a production delay, please confirm within 24 hrs.

- By approving this visual, you accept the following deviations:

 1. When printing on coloured bottles, it is necessary to print a white underlay first. In some cases an outline is visible.
- 2. Dark bottles are more sensitive to scratches and scuff marks.
- 3. When printing a multiple colour design, where the colours meet a 0,5 mm tolerance in closure must be accepted.
- 4. When printing full colour process CMYK, the end result is mat, pixelated and can deviate from the visual proof. Our raster size is 34 dpi.

Bottles are dishwasher safe up to 40° C!

To print a PMS colour onto a black or coloured bottle you need to print a white underlay. Without the white underlay a printed pms colour will become darker.

The underlay is slightly smaller than the printed design. Where the underlay is smaller, the printed colour will be darker and it seems like a line of a different colour is printed around the logo. This is the reaction of the ink without the white underlay. Unfortunately, the dark outline cannot be avoided. Therefore, please inform your customer about this deviation!





Job name Screen nr	
Date	day month year
Model Size Bottle colour	Shiva Bottle 500ml Fluo Yellow / B11-12230-30
Cap Cap colour Pull lid colour	Shiva Original Fluo Yellow Fluo Yellow
Print colour 1 Print colour 2 Print colour 3	•

Sign	for	api	pro	val	
Jigii	101	чР	pıv	7 G	•

Print colour 4 O PMS Print colour 5 O PMS Print colour 6 O PMS

Name:	 	 	- –	 	 - –	_	 _	_	_
Date:	 	 		 	 - –	_	 _	_	_
Signature:	 	 		 _	 		 	_	_

Only valid together with approved Order Confirmation (OC). Once approved, we take no responsibility for artwork or production errors. In order to avoid a production delay, please confirm within 24 hrs.

- By approving this visual, you accept the following deviations:

 1. When printing on coloured bottles, it is necessary to print a white underlay first. In some cases an outline is visible.
- 2. Dark bottles are more sensitive to scratches and scuff marks.
- 3. When printing a multiple colour design, where the colours meet a 0,5 mm tolerance in closure must be accepted.
- 4. When printing full colour process CMYK, the end result is mat, pixelated and can deviate from the visual proof. Our raster size is 34 dpi.

Bottles are dishwasher safe up to 40° C!



Job name	
Screen nr	
Date	d

Model Shiva Bottle

Size 500ml

Bottle colour Yellow 108 / B11-12230-28

Shiva Original Cap Cap colour Yellow 108 Pull lid colour Yellow 108

Print colour 1	○ PMS
Print colour 2	O PMS
Print colour 3	O PMS
Print colour 4	O PMS
Print colour 5	O PMS
Print colour 6	O PMS

Sign for approval:

Name:	 	 	 	 	 	_	_	_
Date:	 	 	 	 	 	_	_	_
Signature:	 	 	 	 	 		_	_

Only valid together with approved Order Confirmation (OC). Once approved, we take no responsibility for artwork or production errors. In order to avoid a production delay, please confirm within 24 hrs.


- By approving this visual, you accept the following deviations:

 1. When printing on coloured bottles, it is necessary to print a white underlay first. In some cases an outline is visible.
- 2. Dark bottles are more sensitive to scratches and scuff marks.
- 3. When printing a multiple colour design, where the colours meet a 0,5 mm tolerance in closure must be accepted.
- 4. When printing full colour process CMYK, the end result is mat, pixelated and can deviate from the visual proof. Our raster size is 34 dpi.

Bottles are dishwasher safe up to 40° C!

To print a PMS colour onto a black or coloured bottle you need to print a white underlay. Without the white underlay a printed pms colour will become darker.

The underlay is slightly smaller than the printed design. Where the underlay is smaller, the printed colour will be darker and it seems like a line of a different colour is printed around the logo. This is the reaction of the ink without the white underlay. Unfortunately, the dark outline cannot be avoided. Therefore, please inform your customer about this deviation!



Job name Screen nr Date	day month year
Model	Shiva Bottle
Size	500ml
Bottle colour	Orange 151 / B11-12230-26
Cap	Shiva Original
Cap colour	Orange 151
Pull lid colour	Orange 151

Print colour 1	○ PMS
Print colour 2	○ PMS
Print colour 3	○ PMS
Print colour 4	○ PMS
Print colour 5	○ PMS
Print colour 6	○ PMS

Sign for approval:

Name:	 	 		 	_	_	 _	_	_	_	_
Date:	 	 		 	_	_	 _	_	_	_	_
Signature:	 	 	_	 	_		 		_	_	_

Only valid together with approved Order Confirmation (OC). Once approved, we take no responsibility for artwork or production errors. In order to avoid a production delay, please confirm within 24 hrs.


- By approving this visual, you accept the following deviations:

 1. When printing on coloured bottles, it is necessary to print a white underlay first. In some cases an outline is visible.
- 2. Dark bottles are more sensitive to scratches and scuff marks.
- 3. When printing a multiple colour design, where the colours meet a 0,5 mm tolerance in closure must be accepted.
- 4. When printing full colour process CMYK, the end result is mat, pixelated and can deviate from the visual proof. Our raster size is 34 dpi.

Bottles are dishwasher safe up to 40° C!

To print a PMS colour onto a black or coloured bottle you need to print a white underlay. Without the white underlay a printed pms colour will become darker.

The underlay is slightly smaller than the printed design. Where the underlay is smaller, the printed colour will be darker and it seems like a line of a different colour is printed around the logo. This is the reaction of the ink without the white underlay. Unfortunately, the dark outline cannot be avoided. Therefore, please inform your customer about this deviation!





Job name	
Screen nr	

Date day month year

Model Shiva Bottle Size 500ml

Bottle colour Red 485 / B11-12230-25

Shiva Original Cap

Cap colour Red 485 Red 485 Pull lid colour

Print colour 1	O PMS
Print colour 2	O PMS
Print colour 3	O PMS
Print colour 4	O PMS
Print colour 5	O PMS
Print colour 6	○ PMS

Sign for approval:

Name:	
Date:	
Signature:	

Only valid together with approved Order Confirmation (OC). Once approved, we take no responsibility for artwork or production errors. In order to avoid a production delay, please confirm within 24 hrs.


- By approving this visual, you accept the following deviations:

 1. When printing on coloured bottles, it is necessary to print a white underlay first. In some cases an outline is visible.
- 2. Dark bottles are more sensitive to scratches and scuff marks.
- 3. When printing a multiple colour design, where the colours meet a 0,5 mm tolerance in closure must be accepted.
- 4. When printing full colour process CMYK, the end result is mat, pixelated and can deviate from the visual proof. Our raster size is 34 dpi.

Bottles are dishwasher safe up to 40° C!

To print a PMS colour onto a black or coloured bottle you need to print a white underlay. Without the white underlay a printed pms colour will become darker.

The underlay is slightly smaller than the printed design. Where the underlay is smaller, the printed colour will be darker and it seems like a line of a different colour is printed around the logo. This is the reaction of the ink without the white underlay. Unfortunately, the dark outline cannot be avoided. Therefore, please inform your customer about this deviation!





Job name Screen nr Date	day month year
Model Size Bottle colour	Shiva Bottle 500ml Powder Pink 677 / B11-12230-53
Cap Cap colour Pull lid colour	Shiva Original Powder Pink 677 Powder Pink 677
Print colour 1 Print colour 2 Print colour 3 Print colour 4	○ PMS○ PMS○ PMS○ PMS

Sign	for	apı	orov	al:
		-		

Print colour 5 O PMS Print colour 6 O PMS

Name:		 	 	 	_	 _	_	 	_	_	_	_
Date:		 	 	 	_	 _	_	 	-	_	_	_
Signature	:	 	 	 	_	 		 			_	_

Only valid together with approved Order Confirmation (OC). Once approved, we take no responsibility for artwork or production errors. In order to avoid a production delay, please confirm within 24 hrs.

- By approving this visual, you accept the following deviations:

 1. When printing on coloured bottles, it is necessary to print a white underlay first. In some cases an outline is visible.
- 2. Dark bottles are more sensitive to scratches and scuff marks.
- 3. When printing a multiple colour design, where the colours meet a 0,5 mm tolerance in closure must be accepted.
- 4. When printing full colour process CMYK, the end result is mat, pixelated and can deviate from the visual proof. Our raster size is 34 dpi.

Bottles are dishwasher safe up to 40° C!



Job name	
Screen nr	
Data	-I.

day month year Date

Model Shiva Bottle

Size 500ml

Bottle colour Purple 2685 / B11-12230-37

Shiva Original Cap Purple 2685 Cap colour Purple 2685 Pull lid colour

Print colour 1	O PMS
Print colour 2	○ PMS
Print colour 3	○ PMS
Print colour 4	O PMS
Print colour 5	O PMS
Print colour 6	O PMS

Sign for approval:

Name:	 	 	_	 	_	 	 _	_
Date:	 	 	_	 	_	 	 _	_
Signature:	 	 		 		 	 _	_

Only valid together with approved Order Confirmation (OC). Once approved, we take no responsibility for artwork or production errors. In order to avoid a production delay, please confirm within 24 hrs.

- By approving this visual, you accept the following deviations:

 1. When printing on coloured bottles, it is necessary to print a white underlay first. In some cases an outline is visible.
- 2. Dark bottles are more sensitive to scratches and scuff marks.
- 3. When printing a multiple colour design, where the colours meet a 0,5 mm tolerance in closure must be accepted.
- 4. When printing full colour process CMYK, the end result is mat, pixelated and can deviate from the visual proof. Our raster size is 34 dpi.

Bottles are dishwasher safe up to 40° C!

To print a PMS colour onto a black or coloured bottle you need to print a white underlay. Without the white underlay a printed pms colour will become darker.

The underlay is slightly smaller than the printed design. Where the underlay is smaller, the printed colour will be darker and it seems like a line of a different colour is printed around the logo. This is the reaction of the ink without the white underlay. Unfortunately, the dark outline cannot be avoided. Therefore, please inform your customer about this deviation!



